

# **CRITICAL CLEANING GUIDE**

### How to select and use detergents for critical cleaning applications







# **Solving critical cleaning problems for more than 70 years**

This guide gives you the benefit of our more than half-century of experience—including a method-by-method review of critical cleaning procedures, and a selection matrix to identify the right Alconox Inc. detergent for your application.

#### **Get started with Alconox:**

- Free Samples: Receive free samples of Alconox Inc. detergents and/or The Aqueous Cleaning Handbook.
- Purchase: Alconox Inc. detergents are available from leading healthcare, laboratory and industrial suppliers. See our website for U.S. and international distributors.
- Support: Call our Technical Service Department for consultation on your cleaning problems.
- **Online Information:** Technical bulletins and Material Safety Data Sheets. Certificates of analysis. Cleaning validation references. Inhibitory residue test and lab accreditation (CAP/NELAP) info. Chinese, French, German, and Spanish language support.

++914.948.4040 | cleaning@alconox.com | alconox.com

ALCONOX®, ALCOJET®, ALCOTABS®, CITRAJET®, CITRANOX®, DETERGENT 8®, DETOJET®, DETONOX®, LUMINOX®, LIQUINOX®, SOLUJET®, TERGAZYME®, and TERGAJET® are registered trademarks of Alconox Inc. ©2016 Alconox Inc.

### PHARMACEUTICAL & BIOTECHNOLOGY

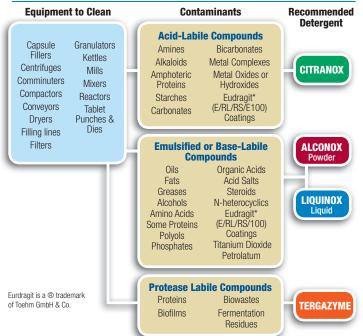
Handle tough critical cleaning jobs, from tablet presses to mixing tanks

If you have pharmaceutical or biotechnology production machinery that must be clean and free of interfering residues. Alconox Inc. has an acidic, neutral or alkaline biodegradable detergent for the job, including meeting applicable disposal requirements Whether your process is manual, immersion or circulate CIP, almost any glass, plastic, metal, rubber or porcelain surface can be safely, effectively and economically cleaned with an Alconox Inc. detergent.

Alconox Inc. detergents are available worldwide with consistent formulations, certifi cates of analysis, ingredient toxicity data, shelf life information, residue sampling techniques, ingredients disclosure, analytical methods, lot number tracking, and validation support. Customer support also can include cooperation with audits and vendor questionnaires.

### Clean all processing surfaces, difficult residues and types of processing equipment

### **Manual, Soak, Ultrasonic**



#### Machine Washer, Spray, Clean in Place (and combined manual)

### **Equipment to Clean**

Capsule fillers Granulators Centrifuges Kettles Mills Comminuters Compactors Mixers Reactors Conveyors Dryers Tablet Punches & Filling lines Dies Filters

Coating residue from pharmaceutical tablet presses and packaging equipment can be tough to clean.

**Before:** 

### After:

Tablet presses and packaging equipment cleaned with CITRANOX meet stringent pharmaceutical cleaning validation standards.

### **Troubleshooting and Validation Services**

Contact Alconox Inc. for critical cleaning, residue-interference troubleshooting, and cleaning-validation assistance services.









Medical devices such as the prosthetic hip joint shown here must be critically pre-cleaned prior to coating and packaging.



#### After:

Swab tests validate successful cleaning with ALCONOX-brand detergents.

### **MEDICAL DEVICE MANUFACTURING**

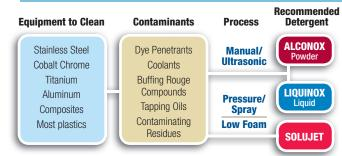
### **Effectively clean medical equipment to critical regulated standards**

Manufactured medical devices for human or veterinary health often must be cleaned to implantable standards during manufacturing. Alconox Inc. cleaners are expressly formulated to get these products critically clean without leaving interfering residues, whether the product is for biomechanical or electronic use.

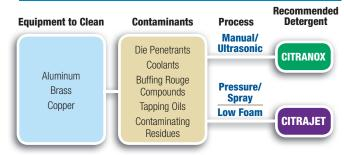


### **ALCONOX cleaners for medical equipment manufacturing applications**

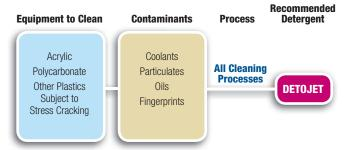
### **Manual/Ultrasonic or Spray Cleaning**



### **Manual/Ultrasonic or Spray Cleaning**



### **Special-Case Plastics**



### **HEALTHCARE, VETERINARY & MEDICAL DEVICE REPROCESSING**

Meet the most demanding criteria for effective cleaning of reusable instruments and equipment prior to sterilization

Healthcare cleaning procedures are intended to keep instruments and equipment clean and ready for sterilization, prolong their working life, minimize cross-contamination and reduce medical waste.

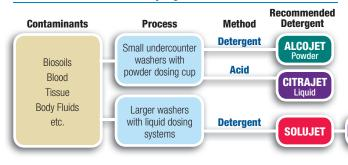
When proteinaceous soils such as blood or mucus must be removed, adding an enzyme to the detergent formula allows instruments to clean via soaking and gentle cleaning, rather than by abrasive scrubbing. This prolongs their working life and decreases the chance of microbial contamination. Corrosion inhibited detergents give effective low-foam cleaning in automated washers and cage washers.

### The right cleaner for every medical device reprocessing application

### Manual, Ultrasonic, Soak

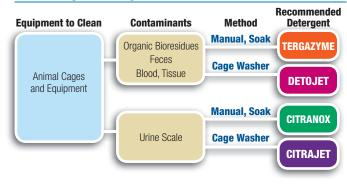
Recommended **Equipment to Clean Contaminants Process** Detergent Manual, **ALCONOX** Reprocessed Ultrasonic. Powder **Medical Devices** Soak Biological/ Surgical and Proteinaceous Examining LIQUINOX Soils Liquid Equipment **Enzymatic** Endoscopes Soak **Dental Equipment** Manual TERGAZYME

### **Automatic Washers and Spray Rinse**



### **Animal Cage Cleaning**

**CITRAJET** 



#### **Before:**

Blood dried onto scalpel handles is difficult to thoroughly remove.

#### After:

Soaking in TERGAZYME, followed by gentle cleaning, prepares surgical instruments for effective sterilization and prolongs instrument life.

### **Troubleshooting and Validation Services**

Contact Alconox Inc. for critical cleaning, residue-interference troubleshooting, and cleaning-validation assistance services.





Oven parts show corrosion and structural issues, in part from excessive chloride in water supply.



#### After:

Cleaning with CITRAJET has removed corrosion and repassivated internal oven parts.

### **PASSIVATION**

### Using acid to protect stainless steel parts from corrosion

Passivation is the process of forming a passive layer of chromium oxide on the surface of stainless steel to protect it from corrosion. This is done by adding a chemical that removes free iron and allows chromium oxide to form. The reference for passivation of stainless steel is ASTM A967. See the Critical Cleaning Procedures section of this guide for passivation tests.

# CITRANOX and CITRAJET for passivation applications—safety, efficacy and ease of use

- May be used at a 30% concentration in water at a temperature of 140 degrees F for 20–30 minutes
- Exact conditions will vary depending upon the type of stainless steel and surface finishing
- Recommended for manual soaking or soaking in an ultrasonic tank
   If applied by a spray system where there is agitation of the air CITRA IET

If applied by a spray system where there is agitation of the air, CITRAJET should be used at the same conditions listed for CITRANOX
Much safer and effective than using nitric acid formulations for passivation

### **LABORATORY**

### Clean and prolong the life of reusable labware, while eliminating residues

Laboratory procedures can be compromised by interfering residues that prevent reliable results. At the same time, labware and instrumentation budgets are wasted by cleaners that etch, cloud or damage labware surfaces. Alconox Inc. detergents remove interfering residues without causing equipment deterioration—even when handling tough proteinaceous soils or radioisotope decontamination.

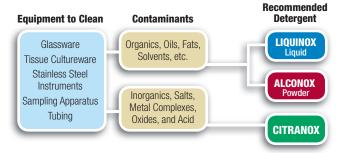
Formulated for all lab cleaning applications, Alconox, Inc. products work effectively and economically without the hazards of strong acids and solvents, and they are free rinsing, corrosion inhibiting and biodegradable. Alconox Inc. cleaners meet state requirements for lot-specific inhibitory residue tests, and are supported with rinse-water detection methods for accreditation per the College of

American Pathologist (CAP) inspection questionnaire.

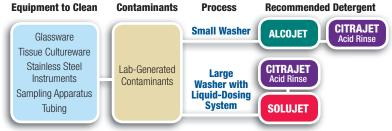
See www.alconox.com for more information.


### **Alconox cleaners handle everything from lab glassware** to ceramics and metal

#### **Manual Lab Washing**



### **Machine Washing**





# **Before:**

## Dirt, bacteria, reagents,

reaction products and residues can stick to lab glassware.

#### **After:**

LIQUINOX gets laboratory soils out, leaving no interfering residue. Surfaces stay clear, clean and readable.



**Automatic Siphon Pipet Washer** 

**Process** 

**Automatic Siphon** 

**Pipette Washer** 

Recommended

Detergent

**ALCOTABS** 

**Equipment to Clean** 

Pipettes & Tubes

Contact Alconox Inc. for critical cleaning, residue-interference troubleshooting, and cleaning-validation assistance services.





Environmental field tests subject equipment to chemically aggressive environments.



#### After:

Mass-spec equipment blanks show LIQUINOX leaves no interfering trace levels of contaminants.

### **ENVIRONMENTAL**

The practical, safe choice for cleaning field sampling equipment without cross-contamination

Accurate environmental testing of ground or surface water, soil or sediment requires the use of clean instruments, free of cross-contamination. From delicate pH meter probes to bailers, split-spoon samplers, augers, dredges and fl ow-through cells,each requires the appropriate process and detergent. Alconox Inc. aqueous detergents help maintain the level of testing accuracy by EPA guidelines—without the risks and hazards hazards associated with solvents. The following equipment is subject to laboratory detergent cleaning guidelines:

- Automatic wastewater sampling equipment
- Silastic rubber pump tubing
- Sounders for measuring ground-water levels
- Submersible pumps and hoses for purging ground-water wells
- Portable augers
- All miscellaneous sampling and flow-measuring equipment

Specifically, United States EPA Environmental Services Division standard cleaning procedures require a "phosphate-free laboratory detergent such as LIQUINOX" for Teflon®, glass and stainless steel equipment used to sample trace organic compounds or metals.

# r metals.

### **ALCONOX** environmental cleaning products for field and lab applications



- High-emulsifying phosphate-free formulation, with a unique blend of free-rinsing ingredients
- No post-rinse contaminating residues; no interference with phosphate-sensitive analytical equipment
- Convenient handling—small quantities can be safely disposed of after use without special procedures or precautions



CITRAJET Acid Rinse



- Reliable results in laboratory dishwasher cleaning of sampling equipment and containers
- Phosphate-free
- Tergajet for under-counter washers with powder cup dosing
- Solujet for larger washers with liquid dosing systems



• Recommended for samples containing biological contamination

### **ELECTRONICS & PHOTOVOLTAIC**

High-performance aqueous cleaners for exacting electronic applications—

without hazardous chemicals or volatile solvents

The bottom-line requirement when cleaning circuit boards, electronic parts or assemblies is that the cleaning method can not leave any conductive residues. For example, in circuit board fabrication, a typical check for impurities may employ an omega-meter or iconography to detect metal salts in the board rinse water. Boards cleaned with DETERGENT 8 and rinsed with deionized water meet this exacting standard of cleanliness.



#### **Before:**

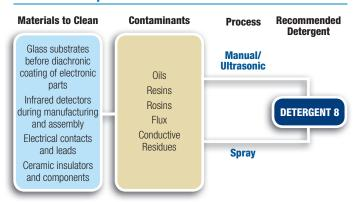
Oils, resins, rosins and flux contaminate soldered connections on printed circuit boards.

#### **After:**

DETERGENT 8 de-fluxes and removes ionic contamination without the problems associated with CFCs or solvents.

# ALCONOX detergents: No conductive residues. No environmental footprint.

### **Electronic Components and Assemblies**



# Photovoltaic Panels



### **Troubleshooting and Validation Services**

Contact Alconox Inc. for critical cleaning, residue-interference troubleshooting, and cleaning-validation assistance services.





Brass forgings corrode and lose their bright appearance unless they're bright-dipped.




#### After:

CITRANOX cleans, removes corrosion and brightens metal surfaces without the disposal problems associated with solvents.

### PRECISION MANUFACTURING

### Alconox detergents work without solvents or strong acids

In precision manufacturing, surfaces free of interfering residues are critical to processes and quality. Alconox Inc. detergents provide manufacturers easy-to-use, biodegradable agents for precision manufacturing applications such as cleaning oil from machine rollers, removing mold-release agents from plastic parts, cleaning stampings and castings, and many more. Almost any glass, plastic, metal, rubber, or porcelain surface can be safely, effectively and economically cleaned with an Alconox Inc. detergent.



# Alconox cleaners for applications from plasma lasers to aluminum parts



 Cuts through surface oils to brighten and remove oxides, scales and corrosion from brass, copper, and stainless steel



 Removes everything from cutting oils to trace impurities from precision parts, brightens brass, copper, and stainless steel



- Ultimate surfactant system for manual oil removal
- Rinses freely to an interfering residue-free surface



• Use for cleaning aluminum in parts washers




- Superior surfactant system for high-efficiency oil removal
- Rinses freely to an interfering residue-free surface

### **OPTICS**

### **Ensuring the accuracy of data acquired through optical devices**

Alconox Inc. cleaning agents meet the two key criteria for optical applications. First, they contain no abrasive substances that could damage glass or quartz surfaces. Second, Alconox, Inc. detergents leave no residues to affect light transmission or spectral sensitivity. Alconox Inc. products have been successfully used in a wide range of optical industries and applications, such as cleaning the fiber-optic optic glass for endoscopes and borescopmoving liquid monomers monomers used in the manufacture of mand telescope lenses, and cleaning calibration screens in light-detection instruments.



#### **Before:**

Reflectance of calibrating screen in the ultra-violet to the near-infrared region before cleaning with LIQUINOX.

#### After:

After cleaning with LIQUINOX, the material shows no adverse change in hemispherical reflectance or change in wavelength.

Alconox detergents for maintaining the performance of sensitive optics in manual, soak and ultrasonic cleaning



LIQUINOX

- Free-rinsing, with no abrading compounds
- Clean without leaving films, oils or other data-corrupting residues
- Prolong the life of costly equipment through repeated cleanings



• Mild acid removal of metal oxides

### **Troubleshooting and Validation Services**

Contact Alconox Inc. for critical cleaning, residue-interference troubleshooting, and cleaning-validation assistance services.





Reverse osmosis membranes must be cleaned to yield required flow-through rates without contaminating food products.



#### **After:**

After cleaning with TERGAZYME, diaphragm shows required drop in pressure differential and increased permeation flow.

### **FOOD, BEVERAGE & WATER PURIFICATION**

### **Maintain sanitary processing conditions in accordance with stringent guidelines**

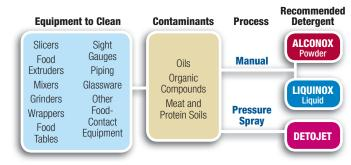
Critical cleaning of food, beverage and dairy processing equipment has a direct impact on the quality of food and beverage products. Alconox Inc. food-grade cleaners are effective for cleaning and prolonging the service life of food processing equipment—including difficult food-grade dairy cleaning, or UF and RO installations.

Alconox Inc. detergents are authorized by the United States Department of Agriculture (USDA) for use in federally inspected meat and poultry plants. And many food and processors prefer Alconox Inc. detergents for their ability to remove so remove stubborn soils without leaving interfering residues.

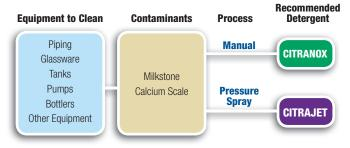
From pilot labs to full production, packaging and bottling, Alconox manual, automatic and clean-in-place detergents help food, dairy and beverage processors maintain product purity to agar-plate-proven standards, increase throughput and improve profitability.

### Helping achieve higher yields with less waste

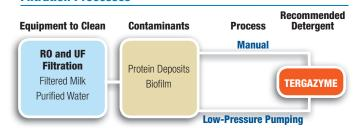
### **Food Processing Equipment**



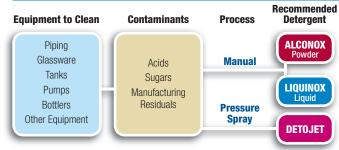
### **Dairy Processing Equipment**



#### **Filtration Processes**



### Sodas, Teas, Sport & Other Drinks



### **RESTAURANT & FOOD SERVICE**

### The right recipe for effectively solving critical restaurant cleaning challenges

From guick service restaurants to wine tasting rooms, when restaurant owners, managers, chefs, and culinary school managers are faced with a stubborn cleaning issue, they put in an order for Alconox Inc. cleaners.

Alconox Inc. detergents ensure food service providers with reliable and consistent results in easy-to-use and safer formulas.



#### **Before:**

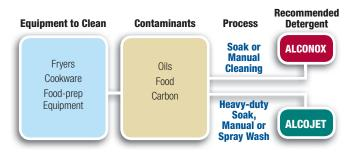
Fryer shows excessive carbon build up and stubborn oil residues.

### After:

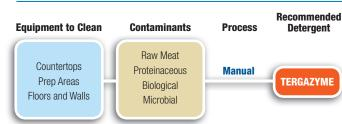
Cleaning with ALCONOX easily removes both carbon and oil-degrading residues.

### Alconox, Inc. cleaners deliver powerful and reliable results using safer, gentler formulas

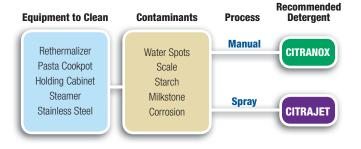
#### **Cooking Equipment**



### **Raw Protein**



### **Scale, Starch and Milkstone**



#### **Fine Glassware**



### **Alconox Foodservice Solutions** Visit www.AlconoxFoodService.com

to learn about our full line of foodservice products and applications with easy-to-use instructions and videos.





Titanium dioxide and other cosmetic ingredients can be tough to remove from stainless steel kettles.



#### After:

SOLUJET removes titanium oxides ensuring clean surfaces for your next batch.

### **COSMETICS**

Shorten cleaning time for silicon, titanium dioxide and other hard-to-clean residues

Concentrated for economical use, Alconox Inc. detergents make critical cleaning for cosmetic applications faster, easier and more efficient. Whether you're scrubbing 1,500-gallon kettles or wrestling with plastic tubes and fillers, proven detergents such as CITRANOX, TERGAZYME, and ALCONOX wash away the most tenacious materials without leaving residues.

Our experts can help you improve your cleaning procedures, install new procedures, eliminate cross-contamination and ensure compliance with FDA standards. Whatever your cosmetic-related cleaning problem, Alconox Inc. can help you solve it.




### **Shorten or eliminate manual scrubbing times with Alconox cleaners**

### **Cosmetics Cleaning Processes**



### **Special Applications**



# **DETERGENT SELECTION GUIDE**

INDUSTRY/APPLICATION KEY CONCERNS	ARTICLES CLEANED/SOIL REMOVED	CLEANING METHOD	CLEANER:	Powder	Liquid
Healthcare/Veterinary	Surgical, anaesthetic, and examining instruments and equipment. Catheters and tubes.	Manual, Ultrasonic, Soak		ALCONOX	LIQUINOX
Effective preparation for sterilization, longer instrument life. Reduce waste.		Machine washer, sani-sterilizer		ALCOJET	DETOJET
iistiuiieii iie. neuuce waste.	Blood, body fluids, tissue on instruments.	Manual, Ultrasonic, Soak		TERGAZYME	
Pharmaceutical/Medical Device/	Titanium dioxide, petrolatum, oils, emulsions, ointments, carbopols, lacquers, zinc oxides,	Manual, Ultrasonic, Soak		ALCONOX	LIQUINOX
Biotechnology	proteins, steroids, alcohols, sugars, and Eudragit* (L/S/L30/D55/NE30D) polymers.	Machine washer, power wash, CIP		ALCOJET	SOLUJET
Passing cleaning validation for FDA good manufacturing practices. For stainless steel,		macrime macrici, perior macri, cir		TERGAJET (p-free)	002002.
glass, plastic, elastomer cleaning.	Inorganic residues, salts, metallics, pigments. Eudragit* (E/RL/RS/E100) polymers,	Manual, Ultrasonic, Soak			CITRANOX
	amphoterics, coatings, amines, ethers, starches, alkaloids.	Machine washer, power wash, CIP			CITRAJET
	Protein/ferment residues. R/O, U/F membranes.	Manual, Ultrasonic, Soak		TERGAZYME	SOLUJET
Laboratory/Environmental Reproducible results, no interfering residues, extending equipment life. Keep laboratory accreditation. Laboratory safety.	Glass, metal, plastic labware, ceramics, tissue culture, porcelain, clean rooms, animal	Manual, Ultrasonic, Soak		ALCONOX	LIQUINOX (p-free)
	cages, bioreactors, tubing, benches, safety equipment.	Machine, power spray, labware washer washer-sterilizer, cage-washers	ı	ALCOJET TERGAJET (p-free)	DETOJET SOLUJET (p-free)
accreditation. Laboratory Safety.	Tubes, reusable pipets.	Siphon-type washer-rinsers		ALCOTABS (tablet)	
	Microbiology, water lab, and environmental sampling. Phosphate-sensitive labware.	Field, Manual, Ultrasonic, Soak		TERGAJET	LIQUINOX
	EPA procedures. (Acid for water rinse cycle.)	Machine washer, labware washer		TERGAJET	SOLUJET-base CITRAJET-acid
	Radioactive equipment/contaminants. Stopcock grease.	Manual, Ultrasonic, Soak		ALCONOX	LIQUINOX
	3	Machine washer, warewasher		ALCOJET	SOLUJET
	Trace metals, metal oxides, scale, salts, starches, amines.	Manual, Ultrasonic, Soak			CITRANOX
	mass metals, metal solutes, scale, statemes, animos.	Machine washer, warewasher			CITRAJET
	Proteinaceous soils, bio-wastes, tissue, blood and other body fluids, fermentation residues.	Manual, Ultrasonic, Soak		TERGAZYME	
	. Totaliassocio solio, sie Mastos, siesa, siesa ana salai soa, malas, iemenaasii resiaassi	Glassware washer		ALCOJET	SOLUJET
Metalworking/Precision Manufacturing/	Glass, ceramic, porcelain, stainless steel, plastic, rubber. Oils, chemicals, particulates.	Manual, Ultrasonic, Soak		ALCONOX	LIQUINOX (p-free) DETONOX
Optics Clean parts, avoid volatile solvents, strong acids, and other hazardous chemicals.		Machine washer, power wash		ALCOJET TERGAJET (p-free)	DETOJET SOLUJET (p-free)
	Aluminum, brass, copper, and other soft metal parts. Oils, chemicals, particulates (acid for oxides, salts, buffing compounds).	Manual, Ultrasonic, Soak		ALCONOX TERGAJET (p-free)	LIQUINOX-base CITRANOX-acid
	,, <u>-</u> ,	Parts washer, power wash		ALCOJET TERGAJET (p-free)	SOLUJET-base CITRAJET-acid
	Inorganics, metallic complexes, trace metals and oxides, scale, salts, metal brightening.	Manual, Ultrasonic, Soak		,	CITRANOX
		Parts washer, power wash			CITRAJET
	Silicone oils, mold-release agents, buffing compounds.	Manual, Ultrasonic, Soak		ALCONOX	CITRANOX
		Parts washer, pressure spray		ALCOJET	SOLUJET
	Delicate substrates/neutral for waste.	Manual, Ultrasonic, Soak Machine wash, pressure spray			LUMINOX (Neutral pH)
Electronics Avoid conductive residues, avoid CFCs, pass cleaning criteria.	Circuit boards, assemblies, screens, parts, conductive residues, resins, rosins, fluxes, particulates, salts.	Manual, Ultrasonic, Soak Machine washer, power spray board and screen washers			DETERGENT 8
<b>3</b>	Ceramic insulators and components.	Manual, Ultrasonic, Soak		ALCONOX	LIQUINOX
	•	Parts washers		ALCOJET	SOLUJET
Foodservice & Food Manufacturing	Stainless steel, glass, and food production equipment.	Manual, Ultrasonic, Soak		ALCONOX	LIQUINOX
Avoid interfering residues on food-contact	Stanious stori, grado, and rosa production equipment.	Machine wash, pressure wash, CIP		ALCOJET	2.001107
equipment and effectively remove soils	Oxides, scale, trace metals, salts, milkstone and corrosion.	Manual, Ultrasonic, Soak		71200021	CITRANOX
commonly found in food operations. For complete foodservice detergent selection guide,	oxidoo, oodio, adoo motalo, odito, minotorio dila ooriootori.	Machine wash, pressure wash, CIP			CITRAJET
visit AlconoxFoodservice.com.	Filter membranes, proteins, biofouling.	Manual, Ultrasonic, Soak		TERGAZYME	01111021
Cosmetics	Product contact surfaces (acids for pigments and salts).	Manual, Ultrasonic, Soak		ALCONOX	DETONOX-base
Avoid cross-contamination.		Parts washers, power spray		ALCOJET	CITRANOX-acid SOLUJET-base
Nuclear	Reactor cavities, pipes, tools, protective equipment.	Manual, Soak, Spray			CITRAJET-acid DETERGENT 8

### **DIRECTIONS FOR USING ALCONOX CLEANERS**

#### **DIRECTIONS FOR ALCONOX DETERGENTS**

Directions: Dilute detergent (see chart) using warm (about 120°F or 50°C) or hot (about 140°F or 60°C) water. Ambient temperature water may be acceptable, especially for pre-soak. For difficult soils, use very hot water (above 150°F or 65°C) and double the recommended amount of detergent. When cleaning solution may be reused, make up fresh solutions frequently as needed.

			Dilution (%)	<b>Recommended Amount</b>		Minimum Wash	<b>Usual Wash</b>	Maximum Wash
Product	Form	Foam		Oz/Gal	gm/l or ml/l	Temperature	Temperature	Temperature
ALCONOX	Powder	Yes	1	1 1/4	10	Ambient	Warm	Boiling
TERGAZYME	Powder	Yes	1	1 1/4	10	Ambient	110–120° F	130° F
LIQUINOX	Liquid	Yes	1	1 1/4	10	Ambient	Warm	Boiling
CITRANOX	Liquid	Yes	1–2	1–3	10-20	Ambient	Hot	Boiling
DETERGENT 8	Liquid	No	2–5	2–6	20-50	Ambient	Hot	Boiling
ALCOJET	Powder	No	1/2–1	1/2-1 1/4	5–10	Warm	Hot	Boiling
DETOJET	Liquid	No	1/2-1	1/2-1 1/4	5–10	Ambient	Hot	Boiling
ALCOTABS	Tablet	Yes		(1 tablet per u	se)	Ambient	Ambient	Boiling
LUMINOX	Liquid	No	2-5	2–6	20-50	Ambient	Warm	Boiling
CITRAJET	Liquid	No	1–2	1–3	10-20	Ambient	Hot	Boiling
TERGAJET	Powder	No	1/2–1	1/2-1 1/4	5–10	Warm	Hot	Boiling
SOLUJET	Liquid	No	1/2–1	1/2-1 1/4	5–10	Ambient	Hot	Boiling
DETONOX	Liquid	Yes	1–3	1–4	10–30	Ambient	Warm	Boiling
SOAKING	Recomme	nded: ALCONO	X LIQUINOX D	ETONOX	TERGAZYME (	LUMINOX ALCOJET D	ETOJET CITRAJET TE	ERGAJET SOLUJET DETERGEN

**Typical Use:** To clean small items—hospital catheters and tubes, small metal parts—and large tank interiors, including pharmaceutical and other blending tanks. An excellent pretreatment method for loosening soils and preventing drying prior to further cleaning—especially for labware or medical instruments.

**Advantages:** Very little physical effort or expense.

**Concerns:** Extremely dirty articles or difficult soils may require further cleaning.

**Directions:** Soak, completely submerged in solution, until clean. This may take several hours, depending on the type of soil. Remove and rinse thoroughly.



**Typical Use:** For cleaning small articles such as medical examination instruments, labware or circuit boards, and large articles such as process equipment.

**Advantages:** Versatile, inexpensive, effective.

**Concerns:** Time consuming and labor-intensive. May not be effective on difficult-to-reach areas requiring presoak, ultrasonic, or machine cleaning.

**Directions:** Make up cleaning solution as below, or use undiluted detergent on a warm, wet cloth or sponge for nonabrasive scouring. Clean as follows:

- Wet the article with solution by dunking or using a soaked cloth or sponge.
- Clean with a cloth, sponge, cotton swab, brush, or pad that agitates surface soils without marring the surface.
- Rinse thoroughly. Wear gloves, eye protection, and other safety equipment if recommended.

### ULTRASONIC CLEANING Recommended:

LIQUINOX





LUMINOX

ALCOJET

DETOJET

CITRAJET

**TERGAJET** 

SOLUJET

**DETERGENT 8** 

**Typical Use:** To clean multiple batches of articles or for fast, convenient cleaning.

ALCONOX

**Advantages:** Fast, effective, reproducible, penetrating cleaning. **Concerns:** Capital cost, material tolerance for ultrasonic agitation. **Directions:** Make up detergent solution in a separate container.

- Add detergent, run machine 10 minutes to degas, allow heater to heat.
- Place groups of small articles in racks or baskets.
- Align irregularly shaped articles so the long axis of any part faces the ultrasonic transducer (usually the bottom).
- Immerse articles to be cleaned for 2–10 minutes, or longer, as needed. Remove and rinse thoroughly.
- Orient or rotate parts to release air from blind holes.

#### CLEAN-IN-PLACE

Recommended:

ALCONOX

LIQUINOX

**DETONOX** 

CITRANOX

LUMINOX

TERGAZYME

ALCOJET

DETOJET

CITRAJET

TERGAJET

SOLUJET **DETERGENT 8** 

**Typical Use:** For pipe, tank, and filtration systems. Advantages: Assures clean systems without disassembly.

**Concerns:** Good circulation in system.

**Directions:** Make up cleaning solution as above.

- Circulate solution slowly for at least 1/2 hour. Allow several hours for large systems (thousands of gallons), especially with ambient temperature water.
- Drain by pumping in one full system capacity of water.
- Rinse by circulating and draining at least two times the system's water capacity. Some filtration units may require more rinsing.
- For spray clean-in-place use a low foaming detergent to clean. Rinse and flush thoroughly.

### **MACHINE WASHERS**

Recommended:

ALCOJET

DETOJET

ALCOTABS



TERGAJET

SOLUJET

DETERGENT 8

**Typical Use:** For high-volume cleaning using washer-sanitizers. warewashers, conveyor-washers, or spray and pressure washers.

**Advantages:** Fast, effective, high volume cleaning.

**Concerns:** Capital cost; article's ability to withstand machine washing conditions.

**Directions:** Load articles into racks so that open ends face toward spray nozzles. Place difficult-toclean articles with narrow necks and openings near the center of the rack, open-side down, preferably on special racks with spray nozzles pointing directly into them. Minimize touching between articles. Minimize fluid trapping orientation of parts—optimize drainage.

- Group small articles in baskets to prevent dislodging by spray action.
- Use only low foaming detergent as per machine manufacturer dose instructions. If no instructions, use a 1% solution or 1 1/4 oz. per gallon of wash water. Use more or less as needed.
- Use hot water (above 140°F or 60°C).
- Use CITRAJET as an acid rinse and neutralizer where desired.

Most machines have at least three rinse cycles. Refer to machine manufacturer's directions.

### AUTOMATIC SIPHON PIPET WASHING Recommended:

**Typical Use:** Washing pipets in laboratories. **Advantages:** Effective batch pipet cleaning. **Concerns:** Pre-soak pipets for best results.

**Directions:** Completely immerse pipets immediately after use in a presoak solution of ALCOTABS, ALCONOX, or LIQUINOX solution. When ready to clean:

- Drop an ALCOTAB into bottom of washer.
- Place pipets in holder into the washer.
- Turn on cold or warm water at a rate that will fill the washer and completely cover all pipets, then drain to the bottom during each cycle.
- Run water until ALCOTAB has completely dissolved, continue running water to rinse thoroughly (may take an hour to complete washing and rinsing).

For analytical or tissue culture work use distilled or deionized water for final rinse.

### **OPTIMIZING YOUR CLEANING PROCESS**

### **BATH-O-CARD:**

This acronym is formed from the first letter in each of the nine critical variables in cleaning. And each offers opportunities for cleaning process optimization.

**Before cleaning** — Presoak, prevent residues from drying and hardening, or stop any pre-cleaning procedures that make cleaning more difficult

**Agitation** — The more agitation, the better. Add or increase scrubbing, ultrasonic, spraying or flowing.

**Time** — The longer the cleaning, the more available cleaning capacity is used. Until you run out.

**Heat** — Every 10 degree C increase in cleaning temperature, doubles the cleaning speed. Clean as hot as practical, without damaging your substrate.

**Orientation** — Surfaces must be oriented to contact cleaning solution and rinse water. Also, rotate parts to release air in blind holes, and rack to prevent holding liquid between surfaces.

**Chemistry** — Use detergent suitable for the type of residue (acid or alkaline) and cleaning method (low foam for high agitation; high foam for immersion and ultrasonic).

**After cleaning** — Avoid recontamination and corrosion-causing humidity and heat.

**Rinse** — Use suitably pure rinse water to avoid rinsewater residues. Hot rinse avoids breaking emulsion and redepositing. Cold rinse reduces corrosion.

**Dry** — Removing water by alcohol dip, wiping, blowing or centrifuge reduces rinse-water residues and corrosion. (See following section for more information.)

### **Corrosion inhibition**

Corrosion during cleaning is accelerated by the same things that accelerate cleaning: heat, aggressive chemicals, time, and agitation. To reduce metal corrosion, in approximate order of effect, use less heat, corrosion inhibited detergents, lower pH or pH appropriate detergents, shorter cleaning time, and less agitation. Avoid mixed metals in the same bath that form batteries and deposit galvanic oxides. The following techniques may work to limit corrosion, based on the material and/or process involved:

- **Metal:** Use the mildest pH detergent and avoid mixed metals in the same bath.
- Aluminum: After abrasion exposes pure metal surface, allow air passivation time prior to cleaning. Use mild acid cleaners such as CITRANOX or CITRAJET to avoid alkaline attack.
- **Plastic:** Use less aggressive cleaners, containing less solvent or surfactant character. Or use lower concentrations of those cleaners, lower cleaning temperatures, less contact time, and less agitation. For stressed polycarbonate and acrylic use surfactant-free DETOJET for cleaning. Unstressed material is not a concern. Avoid alkaline cleaners on polyurethane.
- Mild sensitive steel: Avoid "flash rusting" by rinsing with cold water and using rapid water-removing drying techniques such as dipping in isopropyl alcohol to form an evaporating azeotrope that removes water safely, centrifuge dry, wipe dry, air knives, and drying with oxygen-free gas such as dry nitrogen. Or add a suitable corrosion inhibitor to the rinse water, as long as you can tolerate corrosion-inhibitor residues. Do not use evaporative drying such as air drying or oven drying.
- **Sensitive steel:** Clean with an inhibited cleaner and isopropyl alcohol rinse (or add a corrosion inhibitor to the rinse water).
- Galvanic corrosion: Avoid mixed metals in the same bath that can form a battery and deposit oxides on one of the metals. For example, many metals will plate out their oxides on aluminum if the two metals are cleaned in

the same bath. Intact stainless steel is generally OK as a mixed metal, but iron, steel, brass, aluminum, bronze and other metals can be a problem mixed with other metals.

### **Bath life extension and control**

For the highest levels of critical cleaning, especially to avoid cross contamination, only freshly prepared solutions should be used. For industrial cleaning applications, however, bath life can be extended while still achieving high levels of cleaning.

### **Bath life extension techniques:**

- Filtering particulates
- Cooling and settling of sludge
- Cooling and skimming oils
- Adding half again as much detergent as the initial load after partially depleting the cleaning life of a bath

Conductivity, pH and % solids by refractometer can be used to measure bath detergent concentration. In general, a pH change of 1 unit toward neutral indicates an exhausted cleaning solution. Under frequent daily use, detergent solutions can rarely be used more than a week, even when being extended.

Free-alkalinity titration can be used to extend bath life where the soils deplete free alkalinity, as follows:

- Titrate a fresh solution to determine free alkalinity
- Titrate the used solution to determine the percent drop in free alkalinity
- Add detergent to the used bath to bring the free alkalinity back to the new-solution level

For example if your initial solution contains 100 ml of cleaner concentrate and there is a 25% drop in free alkalinity, try adding 25 ml of cleaner concentrate to recharge the solution. Perform a new free-alkalinity titration the first few times to confirm that the detergent is linear with respect to free free-alkalinity depletion. This bathlife extension cannot be repeated indefinitely: sludge will eventually form, requiring a fresh solution.



### **Try a free sample of Alconox detergents**

### To request free samples:

- Call ++914.948.4040. Please refer to the Detergent Selection Guide on page 13 of this booklet.
- Go to www.alconox.com. Click Get Sample to use our sample request form.

### To place an order for Alconox detergent:

- Call your local Alconox dealer. See our website for U.S. and international distributors.
- Visit www.alconox.com

### **For technical support:**

- Contact the Alconox Technical Service Department for help in selecting the best detergent samples for your application.
- Call ++914.948.4040, email cleaning@alconox.com or fill out the "Ask Alconox" questionnaire at www.alconox.com.

### FREE BOOK (\$39.95 value) & SAMPLE OFFER

### of Alconox critical cleaning detergents

Receive a **FREE copy** of **The Aqueous Cleaning Handbook** just for testing the Alconox cleaners. Authoritative and based on real-world application experience, this practical guide explains what aqueous cleaners are, how they work, how to select and test them, and how to specify cleaning systems.

Please fill out, save, and email PDF file to: Samples@alconox.com

Estimated annual purchases of high-quality cleaners (US \$):



Please complete all sections so we can send the right samples for your application.

Cleaning requirements and What surfaces are you cleaning? Polycarbonate, acrylic, and other sens Filters, membranes, RO or UF systems PC boards, wafers, electronic compon Pipets in syphon washers Soft metals: aluminum, copper, brass, Stainless steel, iron, nickel Glass, ceramic, porcelain, rubber, fiber Other (please describe) What soils are you removing? Proteinaceous soils, blood and other be longanic soils, scale, salts, metallic contaminants Oils, cutting fluids, chemical, solvents, Heavy oils, greases, baked-on residue Conductive residues, resins, rosins, so	ents other non-ferrous rglass, plastic ody fluids, tissue omplexes, metal oxic fing compounds, rac bio-residues, particus lder, fluxes, particula	des, trace metals dioisotopes, radioactive ulates, laboratory soils ates, salts	Detergent Do you currently use an Alconox, Inc. detergent?		
☐ Other (please describe)			☐ Metalworking If Other, please describe:	□ Other	
What would you use the cleaner fo     Household uses     Labware     Field sampling equipment     Other re-usable items/instruments     Filtration membranes	r?  Large manufacturing equipment Manufactured items Selling/distribution Restaurant equipment and facilities None of the above		Your primary job function:  Administrative Assistant Consultant Corporate Management Engineer Healthcare	QC/QA Validation Restaurant Manager Safety/Regulatory Compliance Sales/Marketing/Distribution Scientist/Researcher/Teacher	
How are you cleaning? What type of cleaner do you want to Liquid cleaner Powder cleaner Either / not sure	o use?		☐ Laboratory Manager ☐ Plant Manager ☐ Purchasing If Other, please describe:	☐ Stockroom/Store/Warehouse ☐ Technician ☐ Other	
If you clean by immersion, how? Method By Hand Soak or circulate clean-in-place Syphon pipet washer Ultrasonic Other non-spray	Brand	Age (yrs)	report card (will be included with sa 3. I understand that I will be billed \$39 report the results of my trial	r nt as a result of this request ults of my sample trial by completing the sample	
If you clean by machine, which do Type  Glassware washer PC board washer CIP spray Parts washer Washer/sanitizer Power spray wand Solvent vapor/soak Other	you use? Brand	Age (yrs)	To purchase the book, order on our we Comments:	*	
Is there an acid rinse cycle?		Yes □ No			
Are you willing to receive hazardor detergent samples if the questionn they should be tested for your appi	aire indicates tha	d	Contact Information		
If you use cleaning machinery, are purchase new, upgrade, or replace	you planning to		TITLE		
What size/how often do you purcha			COMPANY		
units (single boxes or bottles)	1	□ Wkly □ Mthly □ Yrly	STREET	CITY REGION/PROVINCE/STATE	
cases (of boxes or bottles)		□ Wkly □ Mthly □ Yrly	POSTAL/ZIP CODE	COUNTRY	
medium sizes (50-100 lb or 5 bulk sizes (300 lb or 55 gal d	- ,	□ Wkly □ Mthly □ Yrly □ Wkly □ Mthly □ Yrly	PHONE	FAX	